Open Access

Observing and Intervening: Rational and Heuristic Models of Causal Decision Making

Björn Meder^{1,*}, Tobias Gerstenberg^{1,3}, York Hagmayer² and Michael R. Waldmann²

¹Max Planck Institute for Human Development, Berlin, Germany ²University of Göttingen, Göttingen, Germany

Oniversity of Goungen, Goungen, Germany

³University College London, London, United Kingdom

Abstract: Recently, a number of rational theories have been put forward which provide a coherent formal framework for modeling different types of causal inferences, such as prediction, diagnosis, and action planning. A hallmark of these theories is their capacity to simultaneously express probability distributions under observational and interventional scenarios, thereby rendering it possible to derive precise predictions about interventions ("doing") from passive observations ("seeing"). In Part 1 of the paper we discuss different modeling approaches for formally representing interventions and review the empirical evidence on how humans draw causal inferences based on observations or interventions. We contrast deterministic interventions with imperfect actions yielding unreliable or unknown outcomes. In Part 2, we discuss alternative strategies for making interventional decisions when the causal structure is unknown to the agent. A Bayesian approach of rational causal inference, which aims to infer the structure and its parameters from the available data, provides the benchmark model. This account is contrasted with a heuristic approach which knows categories of causes and effects but neglects further structural information. The results of computer simulations show that despite its computational parsimony the heuristic approach achieves very good performance compared to the Bayesian model.

Keywords: Causal reasoning, causal decision making, Bayesian networks, rational inference, bounded rationality, heuristics, computer simulation.

INTRODUCTION

Causal knowledge underlies various tasks, including prediction, diagnosis, and action planning. In the past decade a number of theories have addressed the question of how causal knowledge can be related to the different types of inferences required for these tasks (see [1] for a recent overview). One important distinction concerns the difference between predictions based on merely observed events ("seeing") and predictions based on the very same states of events generated by means of external interventions ("doing") [2, 3]. Empirically, it has been demonstrated that people are very sensitive to this important distinction and have the capacity to derive correct predictions for novel interventions from observational learning data [4-7]. This research shows that people can flexibly access their causal knowledge to make different kinds of inferences that go beyond mere covariation estimates.

The remainder of this paper is organized as follows. In the first part of this article we discuss different frameworks that can be used to formally represent interventions and to model observational and interventional inferences [2, 3, 8]. We also discuss different types of interventions, such as "perfect" interventions that deterministically fix the state of

*Address correspondence to this author at the Center for Adaptive Behavior and Cognition, Max Planck Institute for Human Development, Lentzeallee 94, 14195 Berlin, Germany; Tel: +49 (0) 30-82406239;

Fax: +49 (0) 30-8249939; E-mail: meder@mpib-berlin.mpg.de

the target variable and "imperfect" interventions that only exert a probabilistic influence on the target variable. Finally, we outline the empirical evidence regarding seeing and doing in the context of structure induction and probabilistic causal reasoning.

In the second part of the paper we examine different strategies an agent may use to make decisions about interventions. A Bayesian model, which aims to infer causal structures and parameter estimates from the available data. and takes into account the difference between observations and interventions, provides the benchmark model [9, 10]. This Bayesian model is contrasted with a heuristic approach that is sensitive to the fundamental asymmetry between causes and effects, but is agnostic to the precise structure and parameters of the underlying causal network. Instead, the heuristic operates on a "skeletal causal model" and uses the observed conditional probability P(Effect | Cause) as a proxy for deciding which variable in the network should be targeted by an intervention. To compare the models we ran a number of computer simulations differing in terms of available data (i.e., sample size), model complexity (i.e., number of involved variables), and quality of the data sample (i.e., noise levels).

CAUSAL MODEL THEORY AND CAUSAL BAYESIAN NETWORKS

Causal Bayesian networks [2, 3] provide a general modeling framework for representing complex causal

networks and can be used to model different causal queries, including inferences about observations and interventions. Formally, these models are based on directed acyclic graphs (DAGs), which represent the structure of a causal system (Fig. 1). On a causal interpretation of these graphs (as opposed to a purely statistical semantics) the model can be used for reasoning about interventions on the causal system.

Graphical causal models make two central assumptions to connect causal structures with probability distributions over the domain variables: the *causal Markov assumption* and the *Faithfulness assumption* (for details see [2, 3] for a critical view see [11]). The causal Markov assumption states that the value of any variable X_i in a graph G is independent of all other variables in the network (except for its causal descendants) conditional on the set of its direct causes. Accordingly, the probability distribution over the variables in the causal graph factors such that:

$$P(X_i) = \prod_{X_i \in X} P(X_i \mid pa(X_i))$$
(1)

where $pa(X_i)$ denotes the Markovian parents of variable X_i , that is, the variable's direct causes in the graph. If there are no parents, the marginal distribution $P(X_i)$ is used. Thus, for each variable in the graph the Markov condition defines a local causal process according to which the state of the variable is a function of its Markovian parents. The second important assumption is the Faithfulness assumption, which states that the probabilistic dependency and independency relations in the data are a consequence of the Markov condition applied to the graph, and do not result from specific parameterizations of the causal structure (e.g., that there are no two causal paths that exactly cancel each other out).

Within the causal Bayes nets framework, a variety of learning algorithms have been developed to infer causal structures and parameter values [12]. Briefly, one can distinguish two classes of learning algorithms: constraint-based and Bayesian methods. *Constraint-based methods* [2, 3] analyze which probabilistic dependency and independency relations hold in the data. This information is used to add or re-

move edges between the nodes of the network. The alternative approach, *Bayesian methods* [9, 13], starts from a set of hypotheses about causal structures and updates these hypotheses in the light of the data. The models' posterior probabilities serve as scoring function to determine the graph that most likely underlies the data. Alternatively, one can use other scoring functions, such as the Bayesian information criterion (BIC) or Minimum Description Length (MDL), which penalize complex models with many parameters [14].

A variety of approaches address the problem of parameter learning. The simplest approach is to compute maximum likelihood (ML) estimates of the causal model's parameters, which can be directly derived from the observed frequency estimates. An alternative approach is to compute a full posterior distribution over the parameter values, whereby the prior distributions are updated in accordance with the available data [10, 15, 16]. Given a posterior distribution over the parameters, one can either obtain a point estimate (e.g., the maximum a posteriori (MAP) estimate) or preserve the full distributions.

PART 1: OBSERVATIONS AND INTERVENTIONS

There is an important difference between inferences based on merely observed states of variables ("seeing") and the very same states generated by means of external interventions ("doing") [2, 3, 17, 18]. For example, observing the state of a clinical thermometer allows us to make predictions about the temperature of the person (observational inference), whereas the same state generated by an external manipulation obviously does not license such an inference (interventional inference).

Most of the debate on the difference between observational and interventional inferences has focused on the implications of interventions that deterministically fix the target variable to a specific value. Such "perfect" interventions have been variously referred to as "atomic" [2], "strong" [18], "structural" [19], or "independent" [20] interventions. This type of intervention also provides the basis for Pearl's

 Common Cause Model
 Causal Chain Model
 Common Effect Model
 Confounder Model

 Image: Common Cause Model
 Image: Common Cause Model
 Image: Common Effect Model
 Image: Common Effect Model
 Image: Common Effect Model

 Image: Common Cause Model
 Image: Common Cause Model
 Image: Common Effect Model
 Image: Common Effect Model
 Image: Common Effect Model

 Image: Common Cause Model
 Image: Common Effect Model
 Image: Common Effect Model
 Image: Common Effect Model
 Image: Common Effect Model

 Image: Common Cause Model
 Image: Common Effect Model
 Image: Common Effect Model
 Image: Common Effect Model
 Image: Common Effect Model

 Image: Common Effect Model
 Image: Common Effect Model
 Image: Common Effect Model
 Image: Common Effect Model
 Image: Common Effect Model

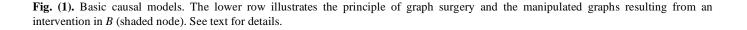
 Image: Common Effect Model
 Image: Common Effect Model
 Image: Common Effect Model
 Image: Common Effect Model
 Image: Common Effect Model

 Image: Common Effect Model
 Image: Common Effect Model
 Image: Common Effect Model
 Image: Common Effect Model
 Image: Common Effect Model

 Image: Common Effect Model
 Image: Common Effect Model
 Image: Common Effect Model
 Image: Common Effect Model
 Image: Common Effect Model

 Image: Common Effect Model
 Image: Common Effect Model
 Image: Common Effect Model
 Image: Common Effect Model

 <



Observing and Intervening

"do-calculus" [2]. To distinguish between merely observed states of variables and the same state generated by interventions, Pearl introduced the do-operator, do (•). Whereas the probability $P(A \mid B)$ refers to the probability of A given that B was passively observed to be present, the expression $P(A \mid do B)$ denotes the probability of A conditional on an external intervention that fixes the state of B to being present.

The characteristic feature of such perfect interventions is that they render the target variable independent of its actual causes (its Markovian parents). For example, if we arbitrarily change the reading of a thermometer, our action renders its state independent of its usual cause, temperature. Graphically, this implication can be represented by removing all arrows pointing towards the variable intervened upon, a procedure Pearl [2] called *graph surgery*; the resulting subgraph is a called a "manipulated graph" [3]. Fig. (1) (lower row) shows the implications of an intervention that fixes the state of variable *B* to a certain value (i.e., "do *B*"). As a consequence, all arrows pointing towards *B* are removed.

Given the original and the manipulated graph, we can formally express the difference between observations and interventions and model the different causal inferences accordingly. For example, consider the common cause model shown in Fig. (1) (left hand side). In this model, the probability of C given an observation of B, $P(C \mid B)$, is computed by $P(A | B) \cdot P(C | A)$, where P(A | B) is computed according to Bayes's theorem, $P(A | B) = P(B | A) \cdot P(A) / P(B)$. By taking into account the difference between observations and interventions, we can also compute the probability of C conditional on an intervention that generates B, that is, the interventional probability $P(C \mid \text{do } B)$. The crucial difference between the two inferences is that we must take into account that under an interventional scenario the state of B provides no diagnostic evidence for its actual cause, event A, which therefore remains at its base rate (i.e., $P(A \mid \text{do } B) = P(A \mid \text{do } B)$ $\neg B$) = P(A)). Consequently, the probability of C conditional on an intervention in B is given by $P(A) \cdot P(C \mid A)$. Crucially, we can use parameter values estimated from observational, non-experimental data to make inferences regarding the outcomes of novel interventions whose outcomes have not been observed yet.

THE PSYCHOLOGY OF REASONING ABOUT CAUSAL INTERVENTIONS: DOING AFTER SEEING

In psychology, the difference between inferences based on observations or interventions has been used to challenge accounts that try to reduce human causal reasoning to a form of logical reasoning [21] or associative learning [22]. Sloman and Lagnado [7] used verbal descriptions of causal scenarios to contrast logical with causal reasoning. Their findings showed that people are capable of differentiating between observational and interventional inferences and arrived at different conclusions in the two scenarios.

Waldmann and Hagmayer [6] went one step further by providing their participants with observational learning data that could be used to infer the parameters of causal models. In their studies, participants were first presented with graphical representations of the structure of different causal models. Subsequently, learners received a data sample consisting of a list of cases that they could use to estimate the models' parameters (i.e., causal strengths and base rates of causes). To test participants' competency to differentiate between observational and interventional inferences they were then asked to imagine an event to be present versus to imagine that the same event was generated by means of an external intervention. Based on these suppositions participants were asked to make inferences regarding the state of other variables in the network. The results of the experiments revealed that peoples' inferences were not only very sensitive to the implications of the underlying causal structure, but also that participants could provide fairly accurate estimates of the interventional probabilities, which differed from their estimates of the observational probabilities.¹

Meder and colleagues [4] extended this paradigm by using a trial-by-trial learning procedure. In this study, participants were initially presented with a causal structure containing two alternative causal pathways leading from the initial event to the final effect (the confounder model shown in Fig. (1), right hand side). Subsequently, they passively observed different states of the causal network. After observing the autonomous operation of the causal system, participants were requested to assess the implications of observations of and interventions in one of the intermediate variables (event *B* in Fig. (1), right hand side). The results showed that participants made different predictions for the two scenarios and, in particular, took into account the confounding alternative pathway by which the initial event *A* could generate the final effect *D*.

Overall, these studies demonstrated that people are capable of deriving interventional predictions from passive observations of causal systems, which refutes the assumption that predictions of the consequences of interventional actions require a prior phase of instrumental learning. Since in these studies the learning data were not directly manipulated, Meder *et al.* [5] conducted two further studies to directly assess participants' sensitivity to the parameter values of a given causal model. Using again a trial-by-trial learning paradigm, the results showed that people's inferences about the consequences of interventions were highly sensitive to the models' parameters, both with respect to causal strength estimates and base rate information.

LEARNING CAUSAL STRUCTURE FROM INTER-VENTIONS

The difference between observations and interventions has also motivated research on structure induction. From a normative point of view, interventions are important because they enable us to differentiate models which are otherwise *Markov equivalent*, that is, causal structures that entail the same set of conditional dependency and independency relations [23]. For instance, both a causal chain $A \rightarrow B \rightarrow C$ and a common-cause model $A \leftarrow B \rightarrow C$ entail that all three events are correlated, and they also belong to the same Markov class since A and C are independent conditional on B. However, by means of intervention we can dissociate the two structures (e.g., generating B has different implications in the

¹ Note that the intervention calculus does not distinguish between inferences based on *actual* observations or interventions and inferences based on *hypothetical* observations or interventions. From a formal perspective, the crucial point is what we know (or what we assume to know) about the states of the variables in the network. Whether people actually reason identically about actual and hypothetical scenarios might be an interesting question for future research.

two causal models). It has been proven that for a graph comprising N variables, N-1 interventions suffice to uniquely identify the underlying causal structure [24].

Recent work in psychology has examined empirically whether learners are capable of using the outcomes of interventions to infer causal structure and to differentiate between competing causal models [23, 25-27]. For example, Lagnado and Sloman [27] compared the efficiency of learning simple causal structures based on observations versus interventions. Their results showed that learners were more successful in identifying the causal model when they could actively intervene on the system than when they could only observe different states of the causal network. However, their findings also indicated that the capacity to infer causal structure is not only determined by differences regarding the informativeness of observational and interventional data, but that the advantage of learning through interventions also results from the temporal cues that accompany interventions. According to their *temporal cue heuristic* [27, 28] people exploit the temporal precedence of their actions and the resulting outcomes.

Similarly, Steyvers *et al.* [23] demonstrated that learners perform better when given the opportunity to actively intervene on a causal system than when only passively observing the autonomous operation of the system. Their experiments also show that participants' intervention choices were sensitive to the informativeness of possible interventions, that is, how well the potential outcomes could discriminate between alternative structure hypotheses. However, these studies also revealed limitations in structure learning from interventions. Many participants had problems to infer the correct model, even when given the opportunity to actively intervene on the causal system.

Taken together, these studies indicate that learning from interventions substantially improves structure induction, although the Steyvers *et al.* studies show that there seem to be boundary conditions. Consistent with this idea, the studies of Lagnado and Sloman [27, 28] indicate that interventional learning might be particularly effective when it is accompanied by information about the temporal order of events. In this case, the observed temporal ordering of events can be attributed to the variable generated by means of intervention, thereby dissolving potential confounds. These findings support the view that humans may exploit a number of different "cues to causality" [29-31], such as temporal information or prior knowledge, which aid the discovery of causal structure by establishing categories of causes and effects and by constraining the set of candidate models.

MODELING IMPERFECT INTERVENTIONS

So far we have focused on the simplest types of interventions, namely actions that deterministically fix the state of a single variable in the causal system. Although some realworld interventions (e.g., gene knockouts) correspond to such "perfect" interventions, such actions are not the only possible or informative kind of intervention. Rather, interventions can be "imperfect" in a number of ways. First, an intervention may be imperfect in the sense that it does not fix the value of a variable, but only exerts a probabilistic influence on the target. For instance, medical treatments usually do not screen off the target variable from its usual causes (e.g., when taking an antihypertensive drug, the patient's blood pressure is still influenced by other factors, such as her diet or genetic make-up). Such probabilistic interventions have been called "weak" [18], "parametric" [19], or "dependent" [20] interventions. Second, interventions may have the causal power to influence the state of the target variable, but do not always succeed in doing so (e.g., when an attempted gene knockout fails or a drug does not influence a patient's condition). Such interventions have been termed unreliable interventions [32]. Finally, we do not always know a priori the targets and effects of an intervention. For example, the process of drug development comprises the identification and characterization of candidate compounds as well as the assessment of their causal (i.e., pharmacological) effects. Such actions have been called uncertain interventions [32]. Note that these three dimensions (strong vs. weak, reliable vs. unreliable, and certain vs. uncertain) are orthogonal to each other.

Because many interventions appear to be imperfect, it is useful to choose a more general modeling framework in which interventions are explicitly represented as exogenous cause variables [3, 8, 20, 32]. An intervention on a domain variable X_i is then modeled by adding an exogenous cause variable I_i with two states (*on/off*) and a single arrow connecting it with the variable targeted by the intervention. Fig. (2) shows some causal models augmented with intervention nodes.

The state of such a (binary) intervention variable indicates whether an intervention has been attempted or not. When the intervention node I_i is off (i.e., no intervention is attempted), the passive observational distribution over the graph's variables obtains. Thus,

$$P(X_i | I_i = off) = P(X_i | pa(X_i), I_i = off, \theta_{I_i = off})$$
(2)

where $pa(X_i)$ are the Markovian parents of domain variable X_i in the considered graph; I_i is the intervention node that affects X_i , and $\theta_{I_i=off}$ are the "normal" parameters (e.g., observed conditional probabilities) that obtain from the autonomous operation of the causal system. By contrast, when the intervention node is active (i.e., $I_i = on$) the state of the target variable is causally influenced by the intervention node. Thus, in the factored joint probability distribution the influence of the intervention on domain variable X_i is included:

$$P(X_i \mid I_i = on) = P(X_i \mid pa(X_i), I_i = on, \theta_{I_i = on})$$
(3)

where $pa(X_i)$ are the Markovian parents of X_i , I_i is the intervention node that affects domain variable X_i , and $\theta_{I_i=on}$ is the set of parameters specifying the influence of intervention I_i on its target X_i .

This general notation can be used to formalize different types of interventions. The key to modeling different kinds of interventions is to precisely specify what happens when the intervention node is active, that is, we need to specify $\theta_{I_i=on}$. Table 1 outlines how a perfect intervention on E in the single link model shown in Fig. (2) (left-hand side) can be modeled: when the intervention node is *off*, the

normal (observational) parameter set $\theta_{I_E=off}$ obtains (left column), whereas switching *on* the intervention node results in the (interventional) parameter set $\theta_{I_E=on}$, which entails that *E* is present regardless of the state of its actual cause *C* (middle column of Table 1). Note that modeling perfect interventions this way has the same implications as graph surgery, that is, $P(C | E, I_E) = P(C)$ [33].

By using exogenous cause variables we can also model *weak interventions*, which causally affect the target variable, but do not screen off the variable from its usual causes. In this case, $\theta_{I_i=on}$ encodes the joint causal influence of the intervention *and* the target's Markovian parents. The rightmost column of Table **1** shows an example of an intervention that only changes the conditional probability distribution of the variable intervened on, variable *E*, but does not render it independent of its actual cause *C* (i.e., $P(E | C, I_E) > P(E | \neg C, I_E)$).

The major challenge for making quantitative predictions regarding the outcomes of such weak interventions is that we must precisely specify how the distribution of the variable acted upon changes conditional upon the intervention *and* the variable's other causes. If the value of the intervened variable is simply a linear, additive function of its parents, then the impact of the intervention could be an additional linear factor (e.g., drinking vodka does not render being drunk independent of drinking beer and wine, but seems to add to the disaster). In case of binary variables it is necessary to specify how multiple causes interact to generate a common effect. If we assume that the causes act independently on the effect, we can use a noisy-OR parameterization [2, 10, 34] to derive the probability distribution of the target variable conditional on the intervention and its additional causes. Further options include referring to expert opinion to estimate the causal influences of the intervention or to use empirical data to derive parameter estimates.

Using intervention variables also enables us to model unreliable interventions, that is, interventions that succeed with probability r and fail with probability 1-r. This probability can be interpreted as referring to the strength of the causal arrow connecting intervention node I_i with domain variable X_i . Note that this issue is orthogonal to the question of whether an intervention has the power to deterministically fix the state of the target variable. For example, we can model unreliable strong interventions, such as gene knockouts that succeed or fail on a case by case basis. The same logic applies to unreliable weak interventions. For instance, in a clinical study it may happen that not all patients comply with the assigned treatment, that is, only some of them take the assigned drug (with probability r). However, even when a patient does take the drug, the target variable (e.g., blood pressure) is not rendered independent of its other causes. If we know the value of r we can derive the distribution of X_i for scenarios comprising unreliable interventions. In this case, the resulting target distribution of X_i can be represented by a mixture model in which the two distributions are weighted by r_i , the probability that intervention I_i succeeds (see [32] for a detailed analysis):

 Table 1. Example of a Conditional Probability Table (CPD) for an Effect Node E Targeted by no Intervention, a "Strong" Intervention, and a "Weak" Intervention (cf. Fig. 2a). See Text for Details

	No Intervention $(\theta_{I_E=off})$		"Strong" Intervention $(\theta_{I_E=on})$		"Weak" Intervention $(\theta_{I_{E}=on})$	
	C present	C absent	C present	C absent	C present	C absent
E present	<i>P</i> = 0.5	P = 0.0	<i>P</i> = 1.0	<i>P</i> = 1.0	<i>P</i> = 0.75	<i>P</i> = 0.5
E absent	<i>P</i> = 0.5	<i>P</i> = 1.0	P = 0.0	P = 0.0	<i>P</i> = 0.25	<i>P</i> = 0.5

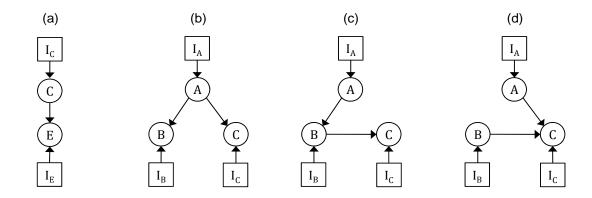


Fig. (2). Causal models augmented with intervention variables. A, B, C, and E represent domain variables; I_A , I_B , I_C , and I_E denote intervention variables.

$$\begin{split} P(X_i \mid pa(X_i), I_i = on, \ \theta_i, r_i) &= r_i \cdot P(X_i \mid I_i = on, \ \theta_{I_i} = on) + (1 - r_i) \cdot \\ P(X_i \mid pa(X_i), I_i = on, \ \theta_{I_i} = off) \end{split}$$

Finally, we can model *uncertain interventions*, that is, interventions for which it is unclear which variables of the causal network are actually affected by a chosen action. Eaton and Murphy [32] give the example of drug target discovery in which the goal is to identify which genes change their mRNA expression level as a result of adding a drug. A major challenge in such a situation is that several genes may change subsequent to such an intervention, either because the drug affects multiple genes at the same time, or because the observed changes result from indirect causal consequences of the intervention (e.g., the drug affects gene A which, in turn, affects gene B).

To model such a situation Eaton and Murphy [32] used causal graphs augmented with intervention nodes, where the causal effects of the interventions were a priori unknown. Their algorithms then tried to simultaneously identify the targets of the performed intervention (i.e., to learn the connections between the intervention nodes and the domain variables) and to recover the causal dependencies that hold between the domain variables. Both synthetic and real-world data (a biochemical signaling network and leukemia data) were examined. The results showed that the algorithms were remarkably successful in learning the causal network that generated the data, even when the targets of the interventions were not specified in advance.

THE PSYCHOLOGY OF REASONING WITH IMPERFECT INTERVENTIONS

Whereas a number of studies have examined how people reason about perfect interventions, not much is known about peoples' capacity to learn about and reason with imperfect interventions. However, a recent set of studies has examined causal reasoning in situations with uncertain and unreliable interventions [35; see also 36, 37]. In these studies participants were confronted with causal scenarios in which the causal effects of the available interventions and the structure of the causal system acted upon were unknown prior to learning. In addition, the interventions were not perfectly reliable, that is, the available courses of actions had the power to fix the state of the variable intervened upon, but they only succeeded with a certain probability. The results of these studies showed that people were capable of learning which domain variables were affected by different interventions and they could also make inferences about the structure of the causal system acted upon. For example, they succeeded in learning whether an intervention targeted only a single domain variable, which in turn generated another domain variable, or whether the intervention directly affected the two variables.

SUMMARY PART 1

There are important differences between inferences based on merely observed states of variables and the same states generated by means of external interventions. Formal frameworks based on causal model theory capture this distinction and provide an intervention calculus that enables us to derive interventional predictions from observational data. In particular, augmenting causal models with nodes that explicitly represent interventions offers a modeling approach that can account for different types of interventions.

Regarding human causal cognition, it has been demonstrated that people differentiate between events whose states have been observed (seeing) and events whose states have been generated by means of external interventions (doing). While learners diagnostically infer the presence of an event's causes from observations, they understand that generating the very same event by means of an intervention renders it independent of its normal causes, so that the event temporarily loses its diagnostic value. Moreover, people are capable of inferring the consequences of interventions they have never taken before from mere observations of the causal system ("doing after seeing"). Finally, learners can acquire knowledge about the structure and parameters of a causal system from a combination of observations and interventions, and they can also learn about causal systems from the outcomes of unreliable interventions. Causal Bayes nets allow for modeling these capacities, which go beyond the scope of models of instrumental learning [22] and logical reasoning [21].

PART 2: HEURISTIC AND COMPLEX MODELS FOR MAKING INTERVENTIONAL DECISIONS

In the previous section we have examined different normative approaches for deriving interventional predictions from observational learning data. We now extend this discussion and focus on different decision strategies an agent could use to choose among alternative points of interventions when the generative causal network underlying the observed data is unknown. Consider a local politician who wants to reduce the crime rate in her community. There are several variables that are potentially causally relevant: Unemployment, social work projects, police presence, and many more. Given the limited financial resources of her community, the politician intends to spend the money on the most effective intervention. Since it is not possible to run controlled experiments, she has to rely on observational data.

A simplified and abstract version of such a decision making scenario is depicted in Fig. (**3a**). In this scenario, there are two potential points of intervention, C_1 and C_2 , and a goal event E which the agent cannot influence directly, but whose probability of occurrence she wants to maximize by means of intervention. In addition, there is another variable H, which is observed but not under the potential control of the agent (i.e., cannot be intervened upon). Furthermore we assume that we have a sample of observational data Dindicating that all four variables are positively correlated with each other (dashed lines in Fig. **3a**).

The general problem faced by the agent is that, in principle, several causal structures are compatible with the observed data. However, the alternative causal structures have different implications for the consequences of potential interventions. Figs (**3b-3d**) show some possible causal networks that may underlie the observed data. According to Fig (**3b**), both C_1 and C_2 exert a causal influence on E, with the observed correlation between C_1 and C_2 resulting from their common cause, H. Under this scenario, generating either C_1 or C_2 by means of intervention will raise the probability of effect E, with the effectiveness of the intervention

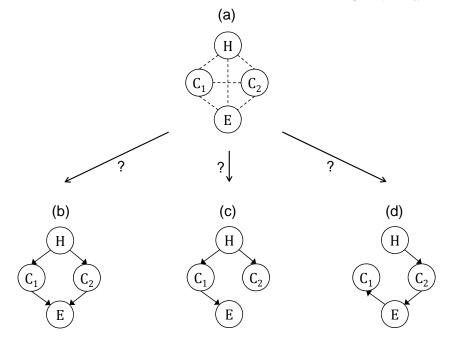


Fig. (3). Example of a causal decision problem. Dashed lines indicate observed correlations, arrows causal relations. a) Observed correlations, b) - d) Alternative causal structures that may underlie the observed correlations.

determined by the causal model's parameters. Fig (**3c**) depicts a different causal scenario. Again the two cause events covary due to their common cause H, but only C_1 is causally related to the effect event E. As a consequence, only intervening in C_1 will raise the probability of E. In this situation the observed statistical association between C_2 and E is a non-causal, merely covariational relation arising from the fact that C_1 tends to co-occur with C_2 (due to their common cause, H). Finally, Fig (**3d**) depicts a causal model in which only an intervention in C_2 may generate E. In this structure, too, implies that C_1 covaries with the other three variables. However, due to the asymmetry of causal relations intervening in C_1 will not influence E.

Given some observational data D and the goal of generating E by intervening on either C_1 or C_2 , how would a causal Bayes net approach tackle this inference problem? Briefly, such an approach would proceed as follows (we will later provide a detailed analysis). The first step would be to infer the generative causal structure that underlies the data. In a second step, the data can be used to estimate the graph's parameters (e.g., conditional and marginal probabilities). Finally, given the causal model and its parameters one can use an intervention calculus to derive the consequences of the available courses of actions. By comparing the resulting interventional distributions, an agent can choose the optimal point of intervention, that is, perform the action do (C_i) that maximizes the probability of the desired effect E.

Such a Bayesian approach provides the benchmark for rational causal inference. It operates by using all available data to infer the underlying causal structure and the optimal intervention. However, as a psychological model such an approach might place unrealistic demands on human information processing capacities, because it assumes that people have the capacity to consider multiple potential causal models that may underlie the data. We therefore contrast the Bayesian approach with a heuristic model, which differs substantially in terms of informational demands and computational complexity.

THE INTERVENTION-FINDER HEURISTIC

Our heuristic approach addresses the same decision problem, that is, it aims to identify an intervention which maximizes the probability that a particular effect event will occur. We therefore call this model the *Intervention-Finder heuristic*. In contrast to the Bayesian approach, this heuristic uses only a small amount of causal and statistical information to determine the best intervention point. This heuristic might help a boundedly rational agent when information is scarce, time pressure is high, or computational resources are limited [38-40].

While the heuristic, too, does operate on causal model representations, it requires only little computational effort regarding parameter estimation. Briefly, the proposed interventional heuristic consists of the following steps. First, given a set of observed variables a "skeletal" causal model is formed, which seeks to identify potential causes of the desired effect, but makes no specific assumptions about the precise causal structure and its parameters. The variables are classified relative to the desired effect variable E (i.e., whether they are potential causes or further effects of E), but no distinction is made regarding whether an event is a direct or indirect cause of the effect. Based on this elemental event classification, the heuristic uses the conditional probability *P*(Effect | Cause) as a proxy for deciding where to intervene. More specifically, the decision rule is that given n causes C_1, \ldots, C_n and the associated conditional probabilities $P(E \mid C_i)$, the cause C_i for which $P(E \mid C_i) = max$ is selected as the point of intervention. Thus, instead of trying to reveal the exact causal model that generated the data and using an

intervention calculus to compute interventional probabilities, the heuristic approach considers only a small amount of information and a simple decision rule to make an intervention choice.

The proposed approach is a causal heuristic in the sense that it takes into account a characteristic feature of our environment, namely the directionality of causal relations. Consider a causal scenario consisting of three variables X, Y, and Z and assume the goal of the agent is to generate variable Y by means of an intervention. Further, assume that the true generating model is a causal chain of the form $X \rightarrow Y \rightarrow Z$. A purely statistical account may suggest to omit the first step of the heuristic and only compute the conditional probabilities $P(Y \mid X)$ and $P(Y \mid Z)$, regardless of the events' causal roles relative to the desired effect Y. In this case, it may happen that P(Y | Z) is larger than P(Y | X). For example, when Y is the only cause of Z it holds that P(Y | Z) = 1, since Z only occurs when X is present. Without consideration of the event types this strategy would suggest to intervene on variable Z to maximize the probability of Y occurring. By contrast, the first step of the heuristic assigns event types of cause and effect to the variables (relative to the effect the agent wants to generate), thereby eliminating Z as potential intervention point. Thus, the first step of the heuristic seeks to eliminate all causal descendants of the effect the agent wants to generate from the causal model on which the heuristic operates. It is this first step of causal induction that makes the model a *causal* heuristic, as opposed to a purely statistical approach.

In line with previous work [29-31] we assume that organisms exploit various cues in their environment to establish an initial causal model representation. These cues include temporal order, prior experiences, covariation information, and knowledge acquired through social learning. These cues may be fallible (i.e., the experienced temporal order may not correspond to the actual causal order), redundant (i.e., multiple cues may suggest a similar causal structure), or inconsistent (i.e., different cues may point to different causal models). However, taken together such cues provide crucial support for causal learning and reasoning. For example, the previously mentioned studies by Lagnado and Sloman [27, 28] demonstrated that learners relied on cues such as temporal ordering of events to induce an initial causal model. Participants then tested this initial model against the incoming covariational data or revised causal structure by using further cues, such as learning from interventions.

Of course, such a heuristic approach will not always lead to the correct decision, but neither will a Bayesian approach. We will show that using only categories of cause and effect may yield remarkably accurate predictions across a wide range of causal situations, without incurring the costs of extensive computations.

Common-Effect Models with Independent Causes

We first consider common-effect models in which the cause events $C_1,...,C_n$ occur independently of each other. Consider a simple common-effect model of the form $C_1 \rightarrow E \leftarrow C_2$. In this case, the Intervention-Finder heuristic always identifies the optimal intervention, that is, the cause for which $P(E \mid \text{do } C_i) = max$. The reason is simple: when the alternative cause events occur independently of each other, the observed probability for each cause, which is used as a proxy by the heuristic, reflects the strength of the interventional probability. Thus, the highest observational probability will necessarily point to the most effective intervention.

Common-Effect Models with Correlated Causes

In common-effect models with independent causes the Intervention-Finder heuristic necessarily identifies the best point of intervention. However, the situation is different when the cause events C_i do not occur independently of each other, but are correlated [4, 5]. Consider again Fig. (**3b**), in which C_1 and C_2 are linked by a common cause event H. In this case observational and interventional probabilities differ, that is, $P(E | C_1) > P(E | \text{ do } C_1)$ and $P(E | C_2) > P(E | \text{ do } C_2)$. Given that the Intervention-Finder heuristic ignores the distinction between observational and interventional probabilities: is there any reason as to why the heuristic should work in this scenario?

Indeed there is. Even when it holds for each cause C_i that $P(E | C_i) \neq P(E | \text{ do } C_i)$, the observational probabilities $P(E | C_i)$ might still provide an appropriate decision criterion as long as the ranking order of the two types of probabilities correspond. Assume the data available to the agent entails that $P(E | C_1) > P(E | C_2)$. Obviously, as long as $P(E | \text{ do } C_1) > P(E | \text{ do } C_2)$, too, using the observed probabilities $P(E | C_i)$ will be a useful proxy for making an interventional decision. In fact, not the whole ranking order must match, but it is only required that the cause event that has the highest observed probability $P(E | C_i)$ also has the highest rank in the order of the interventional probabilities. The critical issue is then to determine the conditions under which the rank orders of observational and interventional probabilities do and do not correspond.

SIMULATION STUDY 1: FINDING THE BEST INTERVENTION WITH CORRELATED CAUSES

Since correlated causes entail normative differences between observational and interventional probabilities, we chose this scenario as an interesting test case to evaluate the performance of the Intervention-Finder heuristic. We ran a number of computer simulations implementing a variety of common effect models with correlated cause variables serving as potential interventions points. In particular, we were interested in investigating how well the proposed heuristic would perform in comparison to a Bayesian approach that first seeks to infer the underlying causal structure and its parameters. In addition, we implemented another heuristic strategy, which seeks to derive interventional decisions from a symmetric measure of statistical association, correlation (see below). Briefly, our simulation procedure was as follows: 1) construct a causal model with correlated causes, 2) choose a random set of parameters for this causal model, 3) generate some data D from the model, 4) use the generated data sample as input to the Bayesian and the heuristic approach, and 5) assess the models' accuracy by comparing their intervention choices to the optimal intervention derived from the true causal model.

We examined different network topologies comprising n correlated cause events linked to a common effect E. The number of (potential) cause events C_i was varied between

two and six. The correlation between these cause variables resulted from a common cause node H that generated these events (cf. Fig. 4), thereby ensuring a normative difference between observational and interventional probabilities. For each scenario containing n cause variables C_i we constructed a model space by permutating the causal links between the cause nodes C_i and the effect node E. To illustrate, consider a network topology with three potential causes C_1 , C_2 , and C_3 . Excluding a scenario in which none of the potential causes generates E, the model space consists of seven graphs (Fig. 4). Note that all seven causal models imply that the cause events $(C_1, C_2, \text{ and } C_3)$ are correlated with the effect. However, the structures entail different sets of effective points of interventions. For example, whereas the leftmost model entails that intervening on any of the cause variables will raise the probability of the effect (with the effectiveness of the interventions determined by the model's parameters) the rightmost model implies that only an intervention in C_3 provides an effective action.

The same procedure was used to construct the model spaces for network topologies containing more than three cause variables. The rationale behind this procedure was that categories of cause and effect are assumed to be known to the agent. To allow for a fair comparison of the different approaches, this restricted set of models was also used as the search space for the Bayesian model. In fact, without constraining the search space the Bayesian approach soon becomes intractable, since the number of possible graphs is super-exponential in the number of nodes. For example, without any constraints there are 7.8×10^{11} possible graphs that can be constructed from eight nodes (i.e., a model comprising six intervention points C_i , their common cause H, and the effect node E), whereas the restricted model space contains only 63 models.

For the simulations, first one of the causal structures from the model space was randomly selected. Next, a random set of parameters (i.e., conditional and marginal probabilities) was generated. These parameters included the base rate of the common cause H, the links between H and the cause variables C_i , and the causal dependencies between the cause variables and the effect E. Each parameter could take any value in the range (0, 1). The joint influence of the cause variables C_i on effect E was computed in accordance with a noisy-OR parameterization [34]; the probability of the effect in the absence of all cause variables C_i was fixed to zero. By forward sampling, the causal model was then used to generate some data D (i.e., m cases with each instance consisting of a complete configuration of the variables' states). These data served as input to the different decision strategies. To evaluate model performance, the true generative causal model served as a benchmark. Thus, we applied the docalculus to the true causal model in order to derive the distribution of the interventional probabilities for all cause events C_i , and later examined whether the choices suggested by the different strategies corresponded to the optimal intervention derived from the true causal model.

We also systematically varied the size of the generated data sample. The goal was to assess the interplay between model complexity (i.e., number of nodes in the network) and sample size regarding model performance. For example, the first step of the Bayes nets approach is to identify the presence and strengths of the links between the potential intervention points C_i and the effect node E. Identifying the correct structure increases the chances to identify the optimal point of intervention, but the success of this step often depends on how much data are available [41]. We systematically varied the size of the data sample between 10 and 100 in steps of 10, and between 100 and 1,000 in steps of 100. For each type of causal model and sample size we ran 5,000 simulation trials. Hence, in total we ran 5 (number of causes C_i = two to six) × 19 (different sample sizes) × 5,000 (number of simulations) = 475,000 simulation rounds.

Implementing the Decision Strategies

For the simulation study we used the Bayes Net Toolbox (BNT) for Matlab [42]; in addition we used the BNT Structure Learning Package [12]. This software was used for generating data from the true causal networks and to implement the Bayesian approach. To derive interventional probabilities, we implemented Pearl's do-calculus [2]. (All Matlab code is available upon request). In the simulations we compared the performance of the Bayesian inference model with the Intervention-Finder heuristic. In addition, we included a model that uses the bivariate correlations between each of the cause variables and the effect as a proxy for deciding where to intervene. This model was included to test the importance of using appropriate statistical indices in causal decision making: since the goal of the agent is to choose the intervention that maximizes the interventional probability $P(E \mid \text{do } C_i)$, we consider the observed conditional probability $P(E \mid C)$ as a natural decision proxy an agent may use. Another option would be to use a symmetrical measure of covariation, such as correlation. Using such an index, however, may be problematic since it does not reflect the asymmetry of cause-effect relations (see below for details). To evaluate the importance of using an appropriate statistical index, we pitted these two decision proxies against each other. Generally, to ensure that the computational goals of the models were comparable all approaches started with initial knowledge about categories of causes and effects. For all models, the task was to decide on which of the cause variables C_i one should intervene in order to maximize the prob-

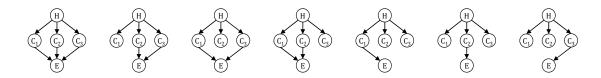


Fig. (4). Common-effect models with three potential cause events C_1 , C_2 , and C_3 . Due to the common cause H all three cause events are statistically correlated with the effect E, although not all of them are causally related to E.

ability of effect E occurring. However, the inferential process by which this decision was made differed between the approaches.

The Bayesian approach was implemented as follows. First, we defined a search space consisting of the restricted model space from which the true causal model had been chosen. This procedure not only ensured that the Bayesian approach remained tractable, but also guaranteed that both the Bayesian and the heuristic approach started from the same set of assumptions about the types of the involved events. For example, for the simulations concerning three possible causes C_1 , C_2 , and C_3 the search space included the seven graphs shown in Fig. (4). We used a uniform prior over the graphs (i.e., all causal structures had an equal a priori probability). The next step was to use Bayesian inference to compute which causal model was most likely to have generated the observed data. To do so, we computed the graphs' marginal likelihoods, which reflect the probability of the data given a particular causal structure, marginalized over all possible parameter values for this graph [9, 13]. Using a uniform model prior allowed us to use the marginal likelihood as a scoring function to select the most likely causal model. The selected model was then parameterized by deriving maximum likelihood estimates (MLE) from the data. Finally, we applied the do-calculus to the induced causal model to determine for each potential cause C_i the corresponding interventional probability $P(E \mid \text{do } C_i)$. The cause variable for which $P(E \mid \text{do } C_i) = max$ was then chosen as intervention point.

The Intervention-Finder heuristic, too, started from an initial set of categories of cause and effect. Thus, *E* represented the desired effect variable and the remaining variables C_i were considered as potential intervention points. However, in contrast to the Bayesian approach the heuristic did not seek to identify the existence and strengths of the causal relations between these variables. Instead, the heuristic model simply derived all observational probabilities $P(E | C_i)$ from the data sample and used the rank order of the observational probabilities as criterion for deciding where to intervene in the causal network. For example, for the network class with three cause events C_1 , C_2 , and C_3 , the corresponding three probabilities $P(E | C_1)$, $P(E | C_2)$, and $P(E | C_3)$ were computed. Then the cause variable for which $P(E | C_i) = max$ was selected as point of intervention.

Finally, we implemented another variant of the heuristic model, which bases its decision on a symmetric measure of statistical association, namely the bivariate correlations between the cause variables and the effect. For each cause C_i the φ -correlation was computed, given by

$$\varphi_{C_{i},E} = \frac{{}^{n_{C_{i},E} \cdot n_{\neg C_{i},\neg E} - n_{\neg C_{i},\neg E} \cdot n_{C_{i},\neg E}}{\sqrt{({}^{n_{C_{i},E} + n_{C_{i},\neg E}) \cdot (n_{\neg C_{i},E} + n_{\neg C_{i},\neg E}) \cdot (n_{\neg C_{i},E} + n_{\neg C_{i},\neg E}) \cdot (n_{C_{i},\neg E} + n_{\neg C_{i},\neg E})}}$$
(5)

where *n* denotes the number of cases for the specified combination of cause C_i and effect E in the data sample. As a decision rule, the correlational model selected the cause variable which had the highest correlation with the effect. Note that the computed proxy, correlation, takes into account all four cells of a 2×2 contingency table, whereas the conditional probability $P(E|C_i)$ used by the Intervention-Finder heuristic is derived from only two cells (i.e., n_{CE} and $n_{C, \neg E}$). Nevertheless, we expected the correlational approach to perform worse since this decision criterion ignores the asymmetry of causal relations. For example, consider the two data sets shown in Table 2. In both data sets the correlation between cause and effect is identical (i.e., $\varphi_{C,E} = 0.48$). However, the conditional probability $P(E \mid C)$ strongly differs across the two samples: whereas in the first data set (left-hand side) $P(E \mid C) = 0.99$, in the second data set (right-hand side) $P(E \mid C) = 0.4$. As a consequence, an agent making interventional decisions based on such a symmetric measure of covariation may arrive at a different conclusion than an agent using a proxy that reflects causal directionality.

Simulation Study 1: Results

We first analyzed the performance of the Bayesian approach regarding the induction of the causal model from which the data were generated. Fig. (5) shows that the model recovery rate was a function of sample size and network complexity [41, 43]. The Bayesian approach was better able to recover the generating causal graph with more data and simpler models.

Next we examined how accurate the different strategies performed in terms of deciding where to intervene in the network. We analyzed the proportion of correct decisions (relative to the true causal model) and the relative error, that is, the mean difference in the probability of the effect that would result from the best intervention derived from the true causal model and the probability of the effect given the chosen intervention. As can be seen from Fig. (6), the Bayesian approach performed best, with the percentage of correct intervention choices and size of error being a function of model complexity and sample size. The larger the data sample, the more likely the intervention choice corresponded to the decision derived from the true causal model. Conversely, the number of erroneous decisions increased with model complexity, and more data were required to achieve similar levels of performance compared to simpler network topologies. These findings also illustrate that inferring the exact causal structure is not a necessary prerequisite for making the correct intervention decision. Consider the most complex network class, which contains six potential intervention points (i.e., $C_i = 6$). As Fig. (5) shows, for a data sample containing 1,000 cases, the probability of inferring the true generating model from the 63 possible graphs of the search space was about 50%. However, a comparison with Fig. (6)

Table 2. Two Data sets with Identical Correlations between a Cause C and an Effect $E(\varphi_{C, E} = 0.48)$ but Different Conditional Probabilities of Effect given Cause, P(E | C) (0.99 and 0.4, respectively)

	E	$\neg E$		Ε	$\neg E$
С	99	1	С	40	60
$\neg C$	60	40	$\neg C$	1	99

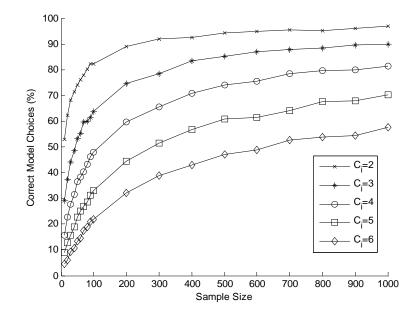


Fig. (5). Model recovery rates of the Bayesian approach as a function of model complexity and sample size. C_i denotes the number of potential intervention points in the network

shows that the number of correct intervention decisions was clearly higher, namely about 80%. The reason for this divergence is that stronger causal links within the network are more likely to be recovered than weaker causal relations, particularly when only limited data are available. Thus, the inferred model is likely to contain the strongest causal links, which often suffices to choose the most effective point of intervention. Therefore, even a partially incorrect model may allow for a correct decision. Taken together, the findings indicate that the Bayesian approach was very successful in deriving interventional decisions from observational learning data.

The most interesting results concern the performance of the Intervention-Finder heuristic. Given the computational parsimony of the heuristic, the main question was how the model would compare to the more powerful Bayesian approach. The results of the simulations indicate that the heuristic was remarkably accurate in deciding where to intervene in the causal network (cf. Fig. 6). Although the heuristic model does not require as extensive computations as the Bayesian approach, its performance came close to the much more powerful Bayesian account. Thus, operating on a skeletal causal model assuming all variables to be potential causes and using a rather simple statistic as proxy for making an interventional decision provided a good trade-off between computational simplicity and accuracy. Finally, the analyses show that using a symmetric measure of statistical association, correlation, provided a poor decision criterion for causal decision making. This approach performed worst, both in terms of the number of correct decisions and size of error. Thus, using an appropriate decision proxy is important for making good decisions.

SIMULATION STUDY 2: WHY AND WHEN DOES THE INTERVENTION-FINDER HEURISTIC WORK?

The previous simulations have shown that the Intervention-Finder heuristic achieved a good performance in scenarios involving correlated cause variables. To understand when and why the heuristic works, we ran a systematic simulation involving the confounder model shown in Fig. (3b), which contains two correlated cause events, C_1 and C_2 . Since this model contains only few causal relations it was possible to systematically vary the strength of all causal links in the network: the base rate of the common cause H, the probability with which H caused C_1 and C_2 , respectively, as well as the two causal links connecting C_1 and C_2 with their common effect E. As before, $P(E | C_1, C_2)$ was derived from a noisy-OR gate and $P(E \mid \neg C_1, \neg C_2)$ was set to zero. We varied the strength of the five causal connections between 0.1 and 1.0 in steps of 0.1, resulting in $10^5 = 100,000$ simulation rounds. For each parameter combination we generated a data sample of 1,000 cases, which served as input to the heuristic model.

Across all simulations, the heuristic identified the best point of intervention in 87% of the cases. This result provides further evidence that the heuristic performs quite well across a wide range of parameter combinations. Since the difference between observational and interventional probabilities depends on how strongly the cause variables correlate, we next analyzed the heuristic's performance in relation to the size of the correlation between C_1 and C_2 . We computed the correlation between the two cause variables in each simulation and pooled them in intervals of 0.1. Fig. (7a) shows that the performance of the heuristic crucially depends on how strongly the two cause variables covary: while the model makes very accurate predictions when the cause variables are only weakly correlated, performance decreases as a function of the size of the correlation. As can be seen from Fig. (7b), the size of the error, too, depends on the correlation between the cause variables. The higher the correlation, the larger the discrepancy between the intervention decision derived from the true causal model and the intervention chosen by the heuristic.

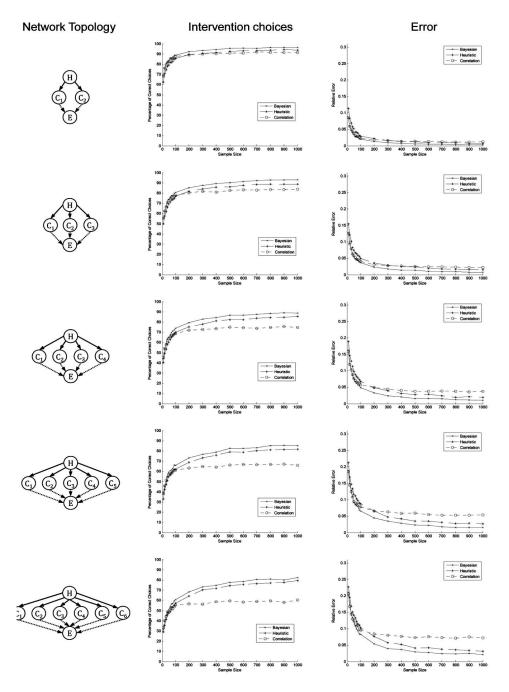


Fig. (6). Simulation results for different network topologies. Dashed lines indicate causal links that were varied (present vs. absent) during the simulations.

To understand the very good overall performance of the heuristic approach it is important to consider the distribution of correlations between the two cause variables across the parameter space. Fig. (7c) shows that the distribution is highly skewed: whereas many parameter combinations entail that C_1 and C_2 are rather weakly correlated, high correlations occur only rarely. In other words, the particular situations in which the heuristic is prone to errors did not occur very often, whereas situations in which the causal heuristic performed well were frequent in our simulation domain. (Note, however, that this only holds for a uniform distribution over the parameter values; see the General Discussion). Taken together, these analyses indicate that the size of the correla-

tion between the cause variables provides an important boundary condition for the accuracy of the Intervention-Finder heuristic.

SIMULATION STUDY 3: FINDING THE BEST INTERVENTION WITH NOISY DATA

In a further set of simulations we examined the robustness of the different approaches when inferences have to be drawn from noisy data. These simulations mimic situations in which an agent must make inductive inferences from noisy data, which is often the case in real world domains. For instance, in the medical domain doctors often have to base their intervention decision regarding treatments on

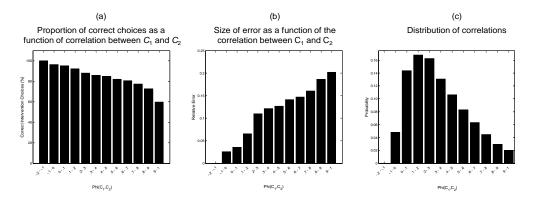


Fig. (7). Results of the systematic evaluation for a causal network containing two correlated points of intervention, C_1 and C_2 , affecting a single effect *E*.

noisy data resulting from the imperfect reliability of medical tests.

We adopted the same simulation method as in the first study, but this time we introduced different levels of noise to the data sample. Noise was introduced by flipping the state of each variable (present vs. absent) in each data case *m* with probability α . For example, when a variable was present in an instance *m*, its state was changed to absent with probability α , whereas the variable remained in its actual state with probability 1- α . This was done independently for each variable in each instance of the sample data *D*. To simulate different levels of noise, we varied α from 0.1 to 0.5 in steps of 0.1 (i.e., we examined five different levels of noise). The noisy data then served as input to the different decision models.

Fig. (8) shows the results of these simulations. Not surprisingly, model performance decreased as a function of noise and model complexity. In fact, with the highest level of noise (i.e., $\alpha = 0.5$) the accuracy of all three models dropped to chance level. However, particularly interesting is the finding that the performance of the heuristic matched the Bayesian approach, particularly for small levels of noise (e.g., $\alpha =$ 0.1). Given that the Bayesian model always outperformed the heuristic in the previous simulations this is clearly a very interesting result. In line with previous research on heuristic models [39, 40], these findings suggest that a heuristic model of causal decision making may have the capacity to be more robust than computationally more complex models. In the present study, the increased performance of the heuristic model is mostly due to an impaired model recovery rate of the Bayesian approach.

EXTENSIONS TO OTHER CAUSAL SCENARIOS

So far we only have analyzed the Intervention-Finder heuristic in a restricted set of causal scenarios. Thus, further analyses are needed to explore other scenarios. As a first step in this direction, we have examined common-effect models with conjunctive or disjunctive interactions between the cause variables, and causal models containing direct and indirect causes of the desired effect.

Conjunctive Interactions

Interestingly, the heuristic's accuracy in common-effect models with independent causes does not seem to depend on the assumption that there is no conjunctive interaction between the candidate causes (see [44] for a general analysis of interactive causal power). Consider a common-effect model $C_1 \rightarrow E \leftarrow C_2$, with two independently occurring causes C_1 and C_2 . Imagine C_1 occurs with base rate $P(C_1) = 0.8$, C_2 occurs with $P(C_2) = 0.1$, and the desired effect *E* occurs only when both causes are present (i.e., an AND conjunction). Which of the two variables should an agent intervene upon to maximize the probability of the effect? Intuitively, it is better to generate the less frequent cause variable C_2 , since C_1 has a high probability of occurring anyway, which is a necessary precondition for the occurrence of the effect.

In such a scenario the heuristic will infer the correct point of intervention (i.e., the less frequent cause variable) because the base rate of the different causes also affects the observed conditional probabilities $P(E | C_i)$. Formally, the two conditional probabilities are given by

$$P(E \mid C_1) = P(C_2) \cdot P(E \mid C_1, C_2) + P(\neg C_2) \cdot P(E \mid C_1, \neg C_2)$$
(5)

and

$$P(E \mid C_2) = P(C_1) \cdot P(E \mid C_1, C_2) + P(\neg C_1) \cdot P(E \mid \neg C_1, C_2)$$
(6)

When both C_1 and C_2 are necessary to produce the effect, the second term of these equations reduces to zero (since $P(E | C_1, \neg C_2) = P(E | \neg C_1, C_2) = 0$), while the first term reduces to the base rate of the alternative cause (since $P(E | C_1, C_2) = 1$). As a consequence, the conditional probability of a cause variable is equal to the base rate of the alternative cause, that is, $P(E | C_1) = P(C_2) = 0.1$ and $P(E | C_2) = P(C_1) = 0.8$. Thus, the heuristic will always select the optimal point of intervention, namely the cause variable that is less frequent (here: C_2).

Disjunctive Interactions

Now consider a common-effect model in which the two causes have the same base rates as before (i.e., $P(C_1) = 0.8$ and $P(C_2) = 0.1$), but are connected by an exclusive-OR (XOR) interaction (i.e., *E* only occurs when either C_1 or C_2 are present, but not when both causes are present). In this case, it is best to generate the more frequent event, since the presence of the other case would inhibit the occurrence of the effect. Although the situation is exactly opposite to a conjunctive interaction, the heuristic will again select the correct point of intervention. Consider again Equations (5) and (6). In case of a XOR, the first term of both equations reduces to zero, since $P(E | C_1, C_2) = 0$. The second term

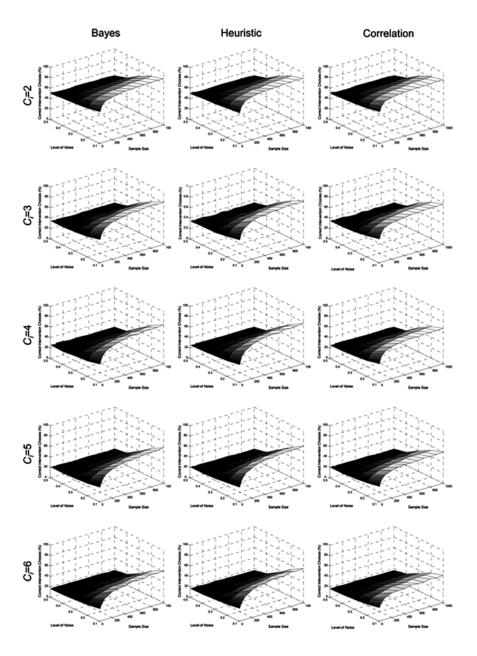


Fig. (8). Model performance for different levels of noise, model complexity, and sample size.

equals the probability that the alternative cause will not occur (i.e., $1-P(C_2)$ in Equation (5) and $1-P(C_1)$ in Equation 6), since $P(E | C_1, \neg C_2) = P(E | \neg C_1, C_2) = 1$. The resulting two conditional probabilities are $P(E | C_1) = 0.9$ and $P(E | C_2) = 0.2$, therefore the heuristic would correctly suggest to intervene in C_1 , which is the more frequent event. Thus, although conjunctive and disjunctive interactions require diametrically opposed decisions, the heuristic will succeed in both cases.

Direct vs. Indirect Causes

Another interesting scenario concerns a causal model containing direct and indirect causes. Assume the true generating model is a causal chain of the form $C_1 \rightarrow C_2 \rightarrow E$. Intuitively, intervening on a variable's direct cause will tend to be more effective, since interventions on indirect causes are more error prone, as they require the generation of intermediate events to produce the desired effect. Interestingly, the heuristic will almost always select the direct cause (here: C_2), as point of intervention. The reason is that in probabilistic causal chains the influence of any indirect cause on E is attenuated as a function of causal path length. Using $P(E | C_i)$ as a proxy will select the effect's direct cause to intervene upon, since usually the conditional probability $P(E | C_i)$ is higher for a direct cause than for an indirect cause. The limiting case are deterministic causal chains, since then $P(E | C_1) = P(E | C_2) = 1$. Yet, although in this situation an agent using the heuristic must resort to randomly choosing between the two causes, this actually does not matter since in both cases the effect will be generated with a probability of one.

Observing and Intervening

However, there are also situations in which it is better to intervene in indirect causes. This is the case when the indirect cause generates multiple direct causes, such as in the confounder model shown in Fig. (**3b**), in which *H* generates two direct causes, C_1 and C_2 . However, since P(E | H) includes the joint influence of both C_1 and C_2 this conditional probability will be larger than the conditional probabilities $P(E | C_1)$ and $P(E | C_2)$. Hence, the Intervention-Finder heuristic will correctly select the indirect cause *H* as the most effective point of intervention.

GENERAL DISCUSSION

The goals of this paper were twofold. First, we reviewed alternative approaches for formally representing interventions in causal networks and modeling probabilistic reasoning about observations (seeing) and interventions (doing). This issue has recently received considerable attention in research on causal cognition given that not all theories of causal reasoning are capable of differentiating between these types of inferences. We reviewed a number of studies showing that people are capable of making interventional predictions based on observational data [4-7], and can learn causal structures based on mixtures of observations and interventions [23, 25-28]. In addition there is some recent evidence that people engage in causal reasoning in decision making and conceive of choices as interventions when they decide on actions [45]. A limitation of previous research is that it has neglected interventions which do not deterministically fix the state of a variable. Interventions may be unreliable, interact with other causes in the system, or it may be unclear which variable(s) an intervention actually targets. We discussed these cases in the context of alternative methods of modeling interventions. However, so far little is known about how people reason about different kinds of interventions, and future research needs to examine these issues in more detail (but see [35-37]).

The second part of the paper was concerned with how an agent may make an interventional decision when the structure of the causal system acted upon is unknown and only a sample of observational data is available. One solution to this problem is offered by causal Bayes net approaches, which seek to infer causal structures and parameter estimates from data, and use an intervention calculus to determine the most effective intervention. This approach was contrasted with a heuristic model, which operates on skeletal causal model representations that merely distinguish categories of cause and effect. Instead of deriving all parameters of a causal model the heuristic uses the conditional probability P(Effect | Cause) as a proxy for deciding which of the cause variables in the network should be targeted by an intervention. We tested the accuracy of this heuristic in a number of computer simulations. The results showed that the Bayesian model achieved a better performance than the heuristic model, but at considerably more computational costs. However, the picture was different when inferences had to be drawn from noisy data. In this case, the performance of the heuristic model matched the Bayesian approach. Thus, particularly in a noisy environment computational simplicity may pay off.

DIRECTIONS FOR FUTURE RESEARCH

The present results indicate that the Intervention-Finder heuristic is a promising candidate for a strategy that a boundedly rational agent may pursue when engaging in causal decision making. We see two main issues that should be addressed in future research. One important question concerns the empirical validity of the heuristic, both in the laboratory and in real-world situations. Previous research has provided strong evidence that people take into account causal knowledge when making probabilistic inferences and when engaging in decision making [35-37, 45], but the particular decision problem examined in the present paper has not been examined empirically yet. One important line of research will be to investigate how people exploit different cues to causality in order to establish a skeletal causal model, which provides the representational basis for the subsequent steps of the Intervention-Finder heuristic. For example, previous research in the context of structure induction has shown that learners use temporal cues to establish initial hypotheses about causal structure [27, 28]. Other studies show that during causal learning people may start with a skeletal model only containing information about potential causes and potential effects and then use covariation information to restrict the class of possible causal models [46, 47].

These findings also point to another interesting question, namely the interplay between different cues to causality. For example, [27, 28] demonstrated that temporal cues can override covariational data in structure induction. Conversely, when learners already had a specific causal model in mind when being presented with covariation information, they tended to ignore temporal information and map the learning input onto the existing model [46, 47]. We plan to systematically examine these questions in future studies on intervention choice. A natural first step will be to investigate causal scenarios similar to the ones examined here, in which knowledge of the basic event types (i.e., categories of cause and effect) exists prior to presenting covariational data. Further steps will be to examine how other cues, such as temporal order, are used to establish skeletal causal structures and to pit different cues to causality against each other.

The second issue concerns the ecological validity of the heuristic, that is, an analysis of the fit between the heuristic and the informational structure of the task environment [39, 40]. Our simulation studies have shown that the heuristic is particularly successful when the cause variables are independent or only weakly correlated. The analyses also revealed a highly skewed distribution of the size of the correlations (i.e., weak correlations occurred more frequently than strong correlations), but these results were obtained from a uniform distribution over the causal model's parameter values. Recent research has argued that it may be more reasonable to assume that causal relations tend to be sparse and strong [15]. Whether this assumption is only a learning bias or a feature of reality needs to be explored.

CONCLUSIONS

In a nutshell, the two parts of this paper lead to two key messages. First, causal knowledge is essential for making interventional decisions based on observational data; considering merely statistical relations does not allow us to determine the most effective intervention. Second, skeletal causal knowledge in combination with a statistical indicator is often sufficient to make good decisions. The analyses showed that it is crucial to separate out potential causes and effects of the variable the agent wants to generate. But, often no further indepth analysis of causal structure and its parameters may be necessary for causal decision making. These two points suggest that in addition to rational modeling it is interesting to search for heuristics people may employ when dealing with the complex causal systems in their environment. In line with other authors [48] we consider rational and heuristic models as being complementary, rather than contradictory. The Intervention-Finder heuristic proposed here is a promising candidate for complementing rational models of causal decision making.

AUTHOR NOTE

This research was supported by three research grants of the Deutsche Forschungsgemeinschaft to M. R. W. and Y. H. (DFG, Wa 621/20-1, 2) and Y. H. (DFG, HA 3406/3-1). TG is the beneficiary of a doctoral grant from the AXA Research Fund. We thank Christian Elsner and Johannes Mebert for their technical assistance.

REFERENCES

- Perales JC, Shanks DR. Models of covariation-based causal judgment: A review and synthesis. Psychon Bull Rev 2007; 14: 577-96.
- [2] Pearl J. Causality. Cambridge, MA: Cambridge University Press 2000.
- [3] Spirtes P, Glymour C, Scheines R. Causation, prediction, and search. Cambridge, MA: MIT Press 2001.
- [4] Meder B, Hagmayer Y, Waldmann MR. Inferring interventional predictions from observational learning data. Psychon Bull Rev 2008; 15: 75-80.
- [5] Meder B, Hagmayer Y, Waldmann MR. The role of learning data in causal reasoning about observations and interventions. Mem Cogn 2009; 37: 249-64.
- [6] Waldmann MR, Hagmayer Y. Seeing versus doing: Two modes of accessing causal knowledge. J Exp Psychol Learn Mem Cogn 2005; 31: 216-27.
- [7] Sloman SA, Lagnado DA. Do we "do"? Cogn Sci 2005; 29: 5-39.
- [8] Dawid AP. Influence diagrams for causal modeling and inference. Int Stat Rev 2002; 70: 161-89.
- [9] Heckerman D, Geiger D, Chickering DM. Learning Bayesian networks: the combination of knowledge and statistical data. Mach Learn 1995; 20: 197-243.
- [10] Griffiths TL, Tenenbaum JB. Structure and strength in causal induction. Cogn Psychol 2005; 51: 334-84.
- [11] Cartwright N. What is wrong with Bayes nets? Monist 2001; 84: 242-64.
- [12] Leray P, François O. BNT structure learning package: Documentation and experiments. Technical report, Laboratoire PSI, Université et INSA de Rouen 2004.
- [13] Cooper G, Herskovitz E. A Bayesian method for the induction of probabilistic networks from data. Mach Learn 1992; 9: 330-47.
- [14] Shiffrin RM, Lee MD, Kim W, Wagenmakers EJ. A survey of model evaluation approaches with a tutorial on hierarchical Bayesian methods. Cogn Sci 2008; 32: 1248-84.
- [15] Lu H, Yuille AL, Liljeholm M, Cheng PW, Holyoak KJ. Bayesian generic priors for causal learning. Psychol Rev 2008; 115: 955-84.
- [16] Meder B, Mayrhofer R, Waldmann, MR. In: Taatgen NA, van Rijn H, Eds. A rational model of elemental diagnostic inference. Proceedings of the 31th Annual Conference of the Cognitive Science Society 2009; 2176-81.

- [17] Meek C, Glymour C. Conditioning and intervening. Br J Philos Sci 1994; 45: 1001-21.
- [18] Woodward J. Making things happen. A theory of causal explanation. Oxford: Oxford University Press 2003.
- [19] Eberhardt F, Scheines R. Interventions and causal inference. Philos Sci 2007; 74: 981–95.
- [20] Korb K, Hope L, Nicholson A, Axnick K. Varieties of causal intervention. In: Zhang C, Guesgen HW, Yeap WK, Eds. PRICAI 2004, LNAI 3157. Berlin: Springer 2004; pp. 322–331.
- [21] Goldvarg Y, Johnson-Laird PN. Naïve causality: a mental model theory of causal meaning and reasoning. Cogn Sci 2001; 25: 565-610.
- [22] Dickinson A. Causal learning: An associative analysis. Q J Exp Psychol 2001; 54: 3-25.
- [23] Steyvers M, Tenenbaum JB, Wagenmakers EJ, Blum B. Inferring causal networks from observations and interventions. Cogn Sci 2003; 27: 453-89.
- [24] Eberhardt F, Glymour C, Scheines R. N-1 Experiments suffice to determine the causal relations among N variables. In: Holmes D, Jain L, Eds. Innovations in machine learning, theory and applications series: studies in fuzziness and soft computing. Heidelberg: Springer 2006; pp. 97-112.
- [25] Gopnik A, Glymour C, Sobel DM, Schulz LE, Kushnir T, Danks D. A theory of causal learning in children: causal maps and Bayes nets. Psychol Rev 2004; 111: 3-32.
- [26] Hagmayer Y, Sloman SA, Lagnado DA, Waldmann MR. Causal reasoning through intervention. In: Gopnik A, Schulz L, Eds. Causal learning: psychology, philosophy, and computation. Oxford: Oxford University Press 2007; pp. 86-100.
- [27] Lagnado D, Sloman SA. The advantage of timely intervention. J Exp Psychol Learn Mem Cogn 2004; 30: 856-76.
- [28] Lagnado D, Sloman, SA. Time as a guide to cause. J Exp Psychol Learn Mem Cogn 2006; 32: 451-60.
- [29] Einhorn HJ, Hogarth RM. Judging probable cause. Psychol Bull 1986; 99: 3-19.
- [30] Lagnado DA, Waldmann MR, Hagmayer Y, Sloman SA. Beyond covariation: Cues to causal structure. In: Gopnik A, Schulz L, Eds. Causal learning: psychology, philosophy, and computation. Oxford: Oxford University Press 2007; pp. 154-72.
- [31] Perales C, Catena A. Human causal induction: A glimpse at the whole picture. Eur J Cogn Psychol 2006; 18: 277-320.
- [32] Eaton D, Murphy K. Belief net structure learning from uncertain interventions. J Mach Learn Res 2007; 1: 1-48.
- [33] Waldmann MR, Cheng, PW, Hagmayer Y, Blaisdell AP. Causal learning in rats and humans: a minimal rational model. In: Chater N, Oaksford M, Eds. The probabilistic mind Prospects for Bayesian cognitive science. Oxford: Oxford University Press 2008; pp. 453-84.
- [34] Cheng PW. From covariation to causation: a causal power theory. Psychol Rev 1997; 104: 367-405.
- [35] Meder B, Hagmayer Y. Causal induction enables adaptive decision making. Taatgen NA, van Rijn H, Eds. Proceedings of the 31th Annual Conference of the Cognitive Science Society 2009; pp. 1651-56.
- [36] Hagmayer Y, Meder B. In: Love, C, McRae, K, Sloutsky, VM, Eds. Causal learning through repeated decision making. Proceedings of the 30th Annual Conference of the Cognitive Science Society 2008; pp. 179-184.
- [37] Hagmayer Y, Meder B, Osman M, Mangold S, Lagnado D. Spontaneous causal learning while controlling a dynamic system. Open Psychology Journal, Special Issue "Causal learning beyond causal judgment"
- [38] Simon HA. Invariants of human behavior. Annu Rev Psychol 1990; 41: 1-19.
- [39] Gigerenzer G, Todd P. The ABC group. Simple heuristics that make us smart. New York: Oxford University Press 1999.
- [40] Gigerenzer G, Brighton H. Homo heuristicus: why biased minds make better inferences. Topics Cogn Sci 2009; 1:107-43.
- [41] Chickering DM. Optimal structure identification with greedy search. J Mach Learn Res 2002; 3: 507-54.
- [42] Murphy K. The Bayes net toolbox for Matlab. Comput. Sci. Stat. 33. Braverman A, Hesterberg T, Minnotte M, Symanzik J, Said Y, Eds. Proceedings of Interface; 2001; pp. 330-50.

Observing and Intervening

Waldmann MR. Competition among causes but not effects in

predictive and diagnostic learning. J Exp Psychol Learn Mem Cogn

Waldmann MR. Predictive versus diagnostic causal learning:

Evidence from an overshadowing paradigm. Psychon Bull Rev

Chater N, Oaksford M, Nakisa R, Redington M. Fast, frugal, and

rational: How rational norms explain behavior. Organ Behav Hum

- [43] Dai H, Korb KB, Wallace CS. The discovery of causal models with small samples. Australian New Zealand Conference on Intelligent Information Systems Proceedings, Narasimhan VL, Jain LC. Eds. 2003; 27-30.
- [44] Novick LR, Cheng PW. Assessing interactive causal influence. Psychol Rev 2004; 111: 455-85.
- [45] Hagmayer Y, Sloman SA. Decision makers conceive of their choice as intervention. J Exp Psychol Gen 2009; 138: 22-38.

Received: August 27, 2009

Revised: December 11, 2009

[46]

[47]

[48]

2000; 26: 53-76.

2001; 8: 600-8.

Decis Process 2003; 90: 63-86.

Accepted: January 07, 2010

© Meder et al.; Licensee Bentham Open.

This is an open access article licensed under the terms of the Creative Commons Attribution Non-Commercial License

(http://creativecommons.org/licenses/by-nc/3.0/) which permits unrestricted, non-commercial use, distribution and reproduction in any medium, provided the work is properly cited.